Living and Non-Living Things

A Science A–Z Life Series Word Count: 217





Visit www.sciencea-z.com





www.sciencea-z.com

Living and Non-Living Things



KEY ELEMENTS USED IN THIS BOOK

The Big Idea: Humans rely on a wide variety of living and non-living things. But we have to take care of living things differently than non-living things. Plants need water, light, and air to grow. We need plants to use for food, clothing, and much more. Animals require food, water, air, and shelter. We use animals for food, clothing, labor, companionship, and much more. As humans, we have the ability and responsibility to care for ourselves and other living things so that our own needs are met and to ensure that the world will always be full of diverse living things.

Key words: adapt, alive, cells, dead, develop, energy, grow, living, non-living, reproduction, respond, Sun, thing

Key comprehension skill: Compare and contrast Other suitable comprehension skills: Classify information; main idea and details; identify facts; elements of a genre

Key reading strategy: Ask and answer questions Other suitable reading strategies: Connect to prior knowledge; summarize; visualize

Photo Credits:


Front cover: © iStockphoto.com/David Davis; back cover, page 14 (top): © iStockphoto.com/ Michal Rozanski; title page, pages 10, 11 (top), 12 (top right, bottom left), 13 (right), 16 (bottom): © Jupiterimages Corporation; page 3: © iStockphoto.com/Matjaz Boncina; pages 4, 13 (bottom left): © iStockphoto.com/Visual7; page 5 (top): © iStockphoto.com/Eric Isselée; page 5 (bottom): © iStockphoto.com/Visual7; page 6 (top): © Pro777/Dreamstime.com; page 6 (bottom): © iStockphoto.com/Wart Giray Kaya; page 7 (top): © iStockphoto.com/Matej Michelizza; page 8 (bottom): © iStockphoto.com/Nargy Raya; page 7 (top): © iStockphoto.com/Matej Michelizza; page 8 (bottom): © iStockphoto.com/Narcy Nehring; page 9: © Malcolm McGregor/Getty Images; page 11 (center left): © iStockphoto.com/Luchen Lu; page 11 (bottom left): © iStockphoto.com/ Emre Ogan; page 11 (bottom right): © IStockphoto.com/Coleong; page 12 (bottom left): © iStockphoto.com/Joe Potato Photo; page 13 (top left): © iStockphoto.com/Christoph Ermel; pages 13 (center left), 14 (center right): © iStockphoto.com/MBPhoto; page 15 (top left): © iStockphoto.com/Eva Serrabasa; page 15 (top right): © iStockphoto.com/Floortje; page 15 (bottom left): © iStockphoto.com/Forager 15 (bottom right): © iStockphoto.com/Nia Shannon; page 16 (top): © iStockphoto.com/James Blinn

Written by Alyse Sweeney

www.sciencea-z.com

Living and Non-Living © Learning A–Z Written by Alyse Sweeney

All rights reserved.



*Correlated independent reading level

www.sciencea-z.com

This clock moves and makes noise. But is it alive? Was it ever alive?





What about this log? How do you know if something is living or not?


3

Living things follow these six rules.



 Living things grow and develop.






 Living things get and use energy.

6



Without reproduction, living things would disappear!

3. Living things make more of their own kind.



4. Living things are made of cells.

7



 Living things respond.
This bear responds to cold winters by sleeping in a cave.



6. Living things adapt. This rabbit's fur turns white in the winter. With white fur, it can hide in the snow from enemies.

9



A living thing is anything that is now alive. It is also anything that was once alive. Is a log a living thing? Yes, because it was once a living tree. A non-living thing is anything that was never alive. Metal, plastic, and rocks are non-living things.



Is It Living or Non-Living?



Which pictures show a living thing?

14

All four!



A cat is a moving, living thing.

A tree doesn't move, but it's alive.



The log and the apple were both once alive. So they are living things.



The clock, car, and pen are non-living. They are made of metal and plastic.



Is the dead flower non-living? No! It was once alive.

Dead things are things that once needed food, air, and water, and now do not.

